

Product description:

ROLAFLEX[®] consists of Noiseflex[®] MH in grey which is a flexible open-cell foam material made from melamine resin, a thermoset from the group of aminoplastic resins. Its characteristic feature is its filigree open network structure formed from slender and hence readily thermo formable filaments.

ROLAFLEX[®] is equipped on the outside, that is the side which faces the roller shutter fitting, with a vapour permeable, but water tight and very robust membrane.

ROLAFLEX® offers a wide range of attractive features. Its outstanding qualities are:

- high sound-absorption capability
 - good thermal insulation characteristics
 - low flammability
 - good temperature resistance
 - low weight

Area of application:

The prime use of ROLAFLEX® is in renovation of integrated / walled-in roller shutter casings.

Here the roller shutter casings already in situ are lined with one and/ or several (particularly false edges on the room facing side of the shutter casing) layers of ROLAFLEX[®] with considerable subsequent improvement in terms of thermal and sound insulation. The advantage of ROLAFLEX[®] is that roller shutter casings can be insulated against thermal losses and sound impact without further constructural procedure. In particular, neither shutter casings nor windows have to be dismantled or rebuilt.

Storage:

Storage temperature + 15 °C to + 25 °C, maximum shelf life 12 months. The storage area must be properly ventilated and protected from damp.

Standard dimensions:

1000 x 600 x 10 mm, 1000 x 600 x 15 mm, 1000 x 600 x 20 mm, 1000 x 600 x 30 mm

equipped with a vapour permeable fleece for installation in shutter casings on the side faced to the shutter spindle



 1000 x 600 x 10 mm, 1000 x 600 x 15 mm, 1000 x 600 x 20 mm, 1000 x 600 x 30 mm for precisely tailored construction of false edges, particularly on the rear = room facing side of the shutter casing

Telephone +49(0)7162-40 99-0 Fax +49(0)7162-40 99-200

www.bosig.de info@bosig.de



Processing notes:

For processing please observe our discrete processing notes for ROLAFLEX[®]. Bonding is done with our BOSIG Acoustic Adhesive or our Winflex[®] TFS adhesive.

For proper adhesion, the subsurface must be dry and free of dust, oil and grease. Do not use in outdoor or surface temperatures of below + 5 °C. For further information please observe the technical information of our BOSIG Acoustic Adhesive or the technical information of our Winflex[®] TFS.

ROLAFLEX® is installed in the roller shutter casing, that the protecting membrane faces the roller shutter fitting.

Physical characteristics:

The most important advantages of ROLAFLEX® are its excellent fire protection properties, its very good thermal conductivity and its good sound-absorption capability. Worthy of note is the fact that its low thermal conductivity can be achieved with open-cell foam. The reason for this is the reduced air convection due to the fine cellular structure of Noiseflex® MH. The attractive characteristics profile of ROLAFLEX®, consisting of Noiseflex® MH and PP fabric composite is shown in Table 1 and 2.

Table 1: Fire characteristic – Germany – Europe	Buildi Mater	ng material class ial thickness to 15 mm ial thickness 20 / 30 mm	Noiseflex [®] MH B1 flame retardant class B, s1, d0 class C, s1, d0		PP fabric composite E normally flammable	DIN 4102 DIN EN 13 501 DIN EN 13 501
Table 2: Technical data: Thicknesses			Noiseflex® MH 10 mm / 15 mm / 20 special thicknesses		PP fabric composite	
Thermal conductive Sound absorption		at 10°C / d = 50 mm d = 50 mm / f = 1250 Hz d = 40 mm / f = 1000 Hz	λ ≤ 0.035 W/mK > 90% > 0.9	·		DIN 52 612 ISO 10534 – 2 DIN EN ISO 345
s _d value		at 10 mm thickness at 15 mm thickness at 20 mm thickness	$ s_d = 0.01 - 0.02 m \\ s_d = 0.015 - 0.03 m \\ s_d = 0.02 - 0.04 m $		s _d approx. 0.04 m s _d approx. 0.04 m s _d approx. 0.04 m	DIN EN ISO 12572
Colour Dimensions Weight		at10 mm thickness at 15 mm thickness at 20 mm thickness		approx. approx.	000 mm . 230 g / m³ . 280 g / m³ . 325 g / m³	

The values specified are based on individual preliminary tests.

U values of ROLAFLEX®

with:

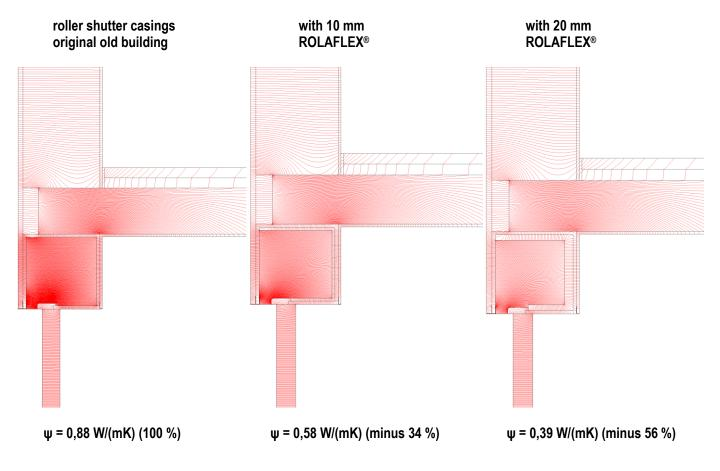
 $1/U = s / \lambda + R_{si} + R_{se}$

G BOSIG

s = Thickness of material $\lambda = Thermal conductivity$ R_{si} / R_{se} = Heat transmission resistanceR = Heat transfer resistance**U = Heat transfer oefficient**

material thickness s [mm]	R = s / λ [W/(m·K)]	U [W/(m ² ·K)]
10	0,286	2,19
15	0,429	1,67
20	0,571	1,35
30	0,857	0,97

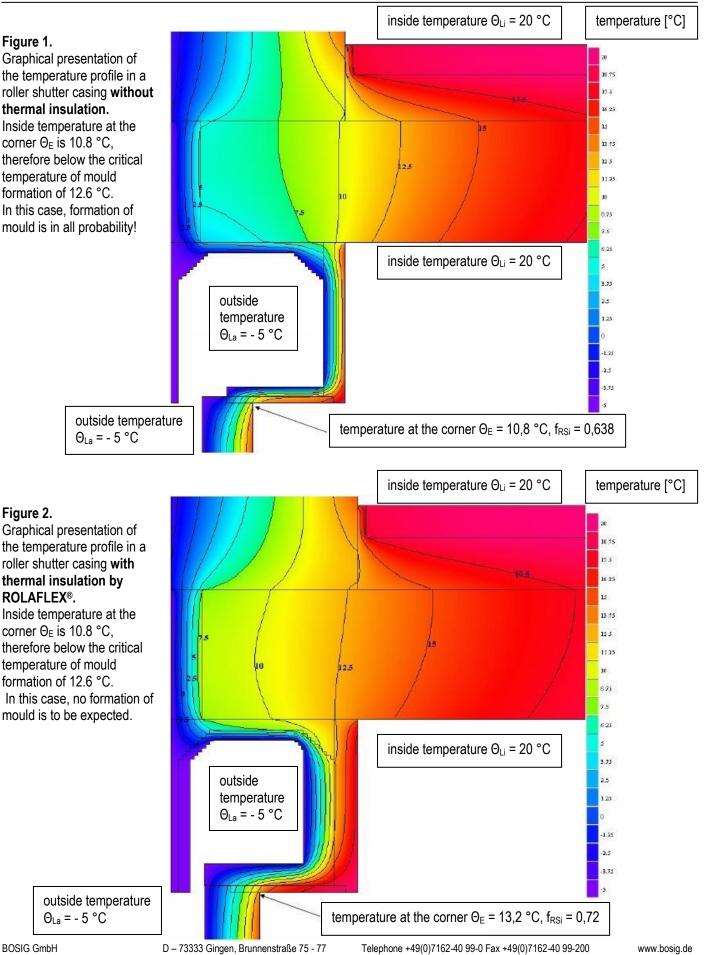
For calculation of the thermal insulation capacity of ROLAFLEX[®], the lineal ψ -values are more important than the area related U-values, because ψ -values give information conforming to standards, e. g. the supplementary sheet no. 2 of DIN 4108.



rolaflex-e

D - 73333 Gingen, Brunnenstraße 75 - 77

Technical Information ROLAFLEX®

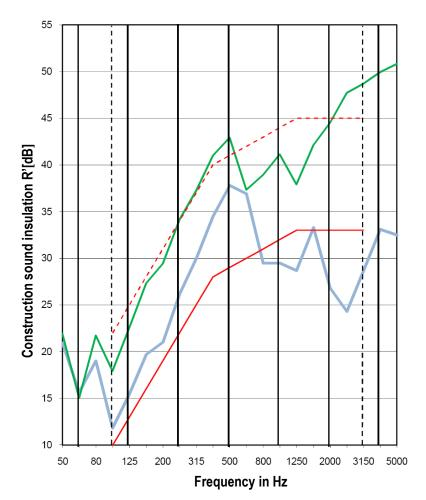


info@bosig.de

Technical Information ROLAFLEX®

|--|--|

]	2
Frequenz	R'	R'
f	Terz	Terz
Hz	dB	dB
50	20,9	21,9
63	15,6	15,0
80	19,0	21,7
100	11,8	17,9
125	15,4	22,5
160	19,7	27,3
200	21,0	29,4
250	26,2	34,1
315	30,0	37,2
400	34,5	41,0
500	37,8	42,9
630	36,9	37,3
800	29,5	38,9
1000	29,5	41,1
1250	28,7	37,9
1600	33,3	42,1
2000	26,8	44,5
2500	24,3	47,7
3150	28,7	48,7
4000	33,1	49,9
5000	32,5	50,8



Exemplary measurement of the sound insulation properties of a roller shutter casing with ROLAFLEX[®] and without ROLAFLEX[®]

1. Small roller shutter casing (composite board and polystyrene)

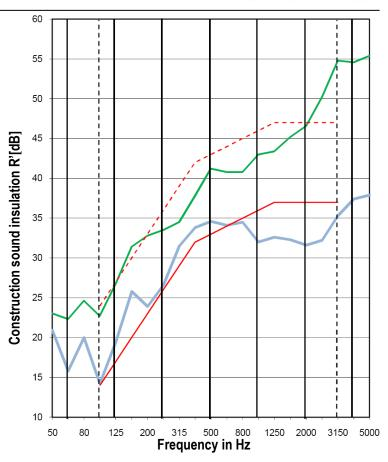
Area S of the separating constructional component:	0.31 m²	1. Measurement: as cast state, roller R _w = 29 dB	080529_1c
Volume of the studio:		complies for this example with sou	
Volume of the best room:	57.00 m ³	2. Measurement: as measurement 1	with ROLAFLEX [®]
Sample:	small roller shutter	$R_w = 41 \text{ dB}$	080530_2c
Installation depth:	casing	complies for this example with sou	nd prove class 4
ROLAFLEX [®] material thickness:	24 cm installation depth		
	20 mm	Resulting improvement of the sound $\Delta R_w = 12 \text{ dB}$	insulation value:

this means an improvement of sound prove class from 1 to 4.

Date:	May 3, .2008 / Aug. 13, 2008
Measurement:	Fraunhofer-Institut für Bauphysik / Bauakustik,
	Nobelstr. 12, 70569 Stuttgart
Analysis:	Bauphysik! Ingenieurbüro,
	Bolzweg 26, 73035 Göppingen

Technical Information ROLAFLEX®

	1	2	
Frequenz	R'	R'	
f	Terz	Terz	
Hz	dB	dB	
50	20,9	23,0	
63	15,8	22,3	
80	20,0	24,6	
100	14,2	22,7	
125	19,4	26,7	
160	25,8	31,4	
200	23,9	32,8	
250	26,6	33,5	
315	31,5	34,5	
400	33,8	37,8	
500	34,6	41,2	
630	34,1	40,8	
800	34,5	40,8	
1000	32,0	43,0	
1250	32,6	43,4	
1600	32,3	45,2	
2000	31,6	46,6	
2500	32,2	50,2	
3150	35,3	54,8	
4000	37,4	54,6	
5000	37,9	55,4	



G BOSIG

Exemplary measurement of the sound insulation properties of a roller shutter casing with ROLAFLEX® and without ROLAFLEX®

2. big roller shutter casing (composite board and polystyrene)

Area S of the separating		1. Measurement: as ca
constructional component:	0.31 m²	R _w = 33 dB
Volume of the studio:		complies for this exa
Volume of the best room:	57.00 m³	2. Measurement: as m
Sample:	big roller shutter casing	R _w = 43 dB
Installation depth:	30 cm installation depth	complies for this exa
ROLAFLEX [®] material thickness:	20 mm	
		Resulting improvement

. Measurement: as cast state, roller shutter shield rolled out $R_w = 33 \text{ dB}$ 080529_2c

complies for this example with sound prove class 2 2. Measurement: as measurement 1 with ROLAFLEX® $R_w = 43 \text{ dB}$ 080530_1c complies for this example with sound prove class 4

Resulting improvement of the sound insulation value: $\Delta R_w = 10 \text{ dB}$ this means an improvement of sound prove class from 2 to 4.

	C I I
Date:	May 3, 2008 / Aug. 13, 2008
Measurement:	Fraunhofer-Institut für Bauphysik / Bauakustik,
	Nobelstr. 12, 70569 Stuttgart
Analysis:	Bauphysik! Ingenieurbüro,
	Bolzweg 26, 73035 Göppingen

Attention! Important Note:

Above information are based on best present knowledge of current technology, but do not guarantee faultless processing of our products. The information is based on practical results of our tests, but is not binding and does not constitute warranties of characteristics in terms of Federal Supreme Court jurisdiction. Our information does not constitute a legally binding assurance of certain properties or suitability for a specific purpose. Supplementary information by our specialists are merely recommendations, for which no liability is accepted.

Due to the many possible applications of our products, we recommend subjecting the project to a thorough suitability test on original materials before release for further application.

Since our information are non-binding we do not warranty their correctness. For this reason we accept no liability for possible improper processing based on information submitted by our employees.

This technical data sheet replaces all previous versions and is valid until a new version is issued, or until Dec. 31, 2024. Please request the latest version after Jan. 01, 2025.

Dr. Hermann, Anwendungstechnik / Application Technology, Gingen / Fils

BOSIG GmbH

D - 73333 Gingen, Brunnenstraße 75 - 77

Telephone +49(0)7162-40 99-0 Fax +49(0)7162-40 99-200

www.bosig.de info@bosig.de